



Fiber Laser Marking Machine

A small yet powerful 3rd generation laser marking machine for jewellers,

L2





What is Fiber Laser Marking Machine, **L2**[™]?

L2 is a laser marking machine developed based on the L100 laser marking machine that has been used for a long time in the jewellery industry. The new model L2 can safely, conveniently, and quickly perform marking work that is more delicate and complex, and help with a variety of shapes, unlike general industrial marking.

Developed based on the demands and expectations raised by many jewellers for a variety of laser marking machines, L2 is a laser marking machine specialized for jewellery. It is convenient and perfect not only for jewellery factories and workshops, but also for retail jewellery shops.

Made in KOREA



Main Features

- Optimized for jewellery
- High-speed marking on a wide range of jewellery materials and products
- Easy rotary clamp connection
- Easy to switch between the pendant/ring marking modes

 Ultra-compact size with minimal restrictions on installation
 space
- Chamber type structure that protects user's safety

- perfectly

Uses

- Marking
- Black marking
- White marking
- Photo marking
- V-carving
- Cleaning






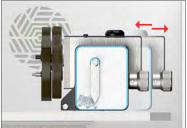
Optimized for jewellery

L2 is a laser marking machine specialized for jewellery, and it can conveniently and quickly perform marking work that is more delicate and complex, and support a variety of shapes.

- Black marking / White marking / Deep marking
- Left and right sliding rotary structure for easy marking of a ring's inner and outer surfaces
- Ergonomically designed angle adjustment knob for convenient marking of a ring's inner and outer surfaces
- Various clamps are provided for easy marking of jewellery products with complex shapes







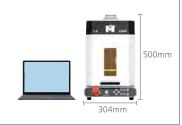


L2 supports the essential features for shop installations

The L2 is a laser marking machine developed for use in not only jewellery factories and workshops but also in retail jewellery shops. For this reason, it has the perfect configuration for use in jewellery shops.

- User and space-friendly design that can fit into any retail jewellery shop
- Ultra-compact size that can be used even in a small installation space
 Silent or quiet operation with Adaptive Cooling system that operates the
- · cooling fan only when needed







The user-friendly features of L2 make it easy for anyone to use

With the following features, even beginners with no experience can make markings quickly and safely without mistakes.

- Easy rotary clamp connection with Push-Pull connector
- Built-in automatic function for control of plate height
- Built-in ON/OFF function for the automatic dust collector
- Built-in LED indicator for quick and easy check of device status
- Built-in Soft-Hinge to operate the safety door smoothly with little force
- Offers large open space and sufficient operating space through the upward-opening safety door












Various markings

The L2 offers a number of convenient features to mark complex jewelry more efficiently.

- Batch marking by multiple toolpaths by reflecting laser options of various characteristics to each tool path
- Automatic multi-step focusing marking function that automatically focuses and marks on surfaces of different heights
- Marking of curved materials such as curved bracelets
- Character-based high-speed rotary marking
- Built-in repeat marking function for easy repeat marking of the same content
- Easy and fast Magic Art 7 software provided



L2 is optimized for a safe use environment

The laser marking machine is a convenient device, but there are some things to keep in mind to ensure safe use. L2 provides a variety of features for safe use.

- A safe device that blocks external emission of laser beams below the prescribed level (Class 1 category)
- The chamber structure has been designed to prevent external scattering of dust and the danger of laser beam
- Prevents the scattering of dust caused by the user's mistake with the automatic control function of dust collector
- Built-in eye protection window makes it possible to check the operation status of the device even without goggles.
- Built-in double safety sensor protects users from danger during laser operation



Optional clamps

L2 is equipped with a variety of auxiliary clamps for fast and convenient work in jewelry marking and production.

Rotary clamp

For easy marking of the inner and outer surfaces of ring/bangle







Pendant clamp

For holding various shapes of pendants









L-type clamp

For holding a material with slanted surface in place or marking a ring manually

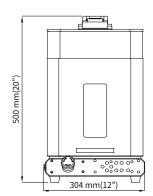


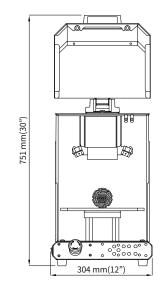


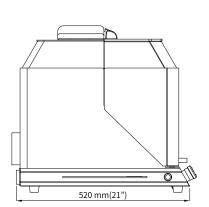




Dimension







Specification


| Product | |
|-------------------------|---|
| Model | L2 |
| Class | Class 1 Laser Product |
| Focus Laser Class | Class 2 Laser Product, <1mW |
| Dimension | 304mm(W) x 500mm(H) x 554mm(D) (12" x 20" x 22") |
| Marking Area | 85mm x 85mm (3.3" x 3.3") |
| Max Material Height | 62mm (2.4") |
| Max Z Stroke | 62mm (2.4") |
| Safety Door Open Height | 751mm (29.6"/From base plate) |
| Max Material Weight | 4kg (9lbs) |
| Weight | 36kg (79lbs) |
| Power | 100V~240V, 50Hz/60Hz |
| Power Consumption | 290W |
| Cooling | Air Cooling |
| Temperature | 0~40° |
| Humidity | 10~85% |

| Humidity | 10~85% |
|-----------------------------|-----------------------------|
| Laser | |
| Laser Source Type | Ytterbium Doped Fiber Laser |
| Average Output Power | 20W |
| M² | <1.5 |
| Maximum Pulse Energy | 0.8mJ |
| Pulse Repetition Rate Range | 25~600KHz |
| Pulse Width | 200ns |
| Speed Range | 4000mm/s |
| Wave Length | 1064nm |
| Output Beam Diameter | 7.0±0.5mm |
| Out power Tuning Range | 0~100% |
| Cooling Method | Air-cooled |
| Polarization | Random |
| Anti-Reflection Protection | Yes |
| Built-in Guide Laser | Yes |
| Class (Main Source) | Class 4 Laser Product |
| Class (Guide Laser) | Class 2 Laser Product, <1mW |











Evotech Pacific Pty Ltd

PO Box 193 Petrie QLD 4502 Australia TEL +61 7 3889 1666

Email -Product Enquiry anthony@evotechpacific.com.au

